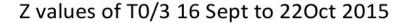
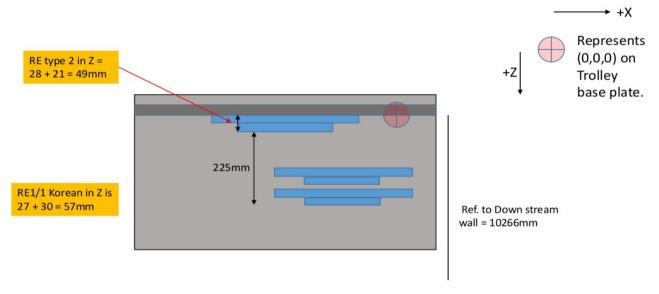
## Measurents in Troley 0 that I get from the previos documents





## Positions Trolley 30Aug to 16 Sept 2015

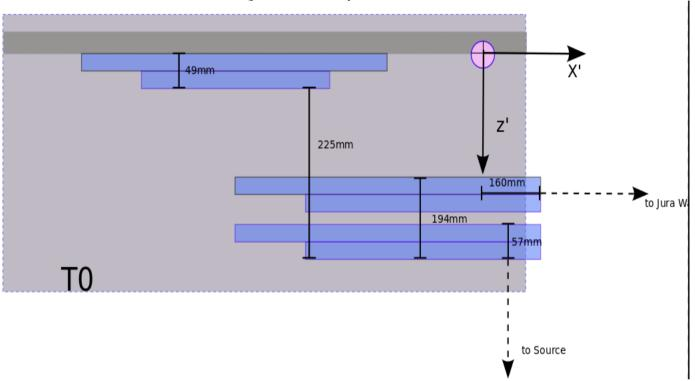
T1

- Ref point to Jura wall 2770mm
- Ref point to upstream wall 2509mm
- Ref point to Saleve wall 2856mm.

T0

- Korea chambers from Jura wall 3104mm
- Front Korea chambers to source 3229mm
- Korea chambers occupy a Z space of 194mm

## Measurents in Troley 0 that I put in the Excel file



	Cordinate Chambers Positions respect to T0										
T1_S1			160				1297				80
T1_S2			160				1297				217
T1_S3											
T1_S4			-760				1700				0